

Pain Care Forum – RADARS System Update

June 14, 2012

Eric Lavonas, MD

Associate Director, Rocky Mountain Poison and Drug Center



RADARS System – 2012

Poison Center Acute Events 49 Centers 46 States

Drug Diversion Criminal Justice 280 investigator 50 states

Opioid Tx Program (OTP) Patients in Tx 73 programs 33 states



SKIP
Survey of Key
Informant Pts

Patients in Tx 125 practices 50 states

College Survey

2000students50 States

StreetRx www.streetrx.com Users/Buyers Crowdsource 50 states



RADARS System – 2012

- Drugs Of Interest
 - -13 API Level Categories

OXYCODONE

HYDROMORPHONE

MORPHINE

TRAMADOL

METHADONE

HYDROCODONE

FENTANYL

TAPENTADOL

OXYMORPHONE


AMPHETAMINES

HEROIN

BUPRENORPHINE

METHYLPHENIDATE

- -120 Individual Substances
- -24 Specific Products



Reformulated OxyContin: Pre and Post-Analysis

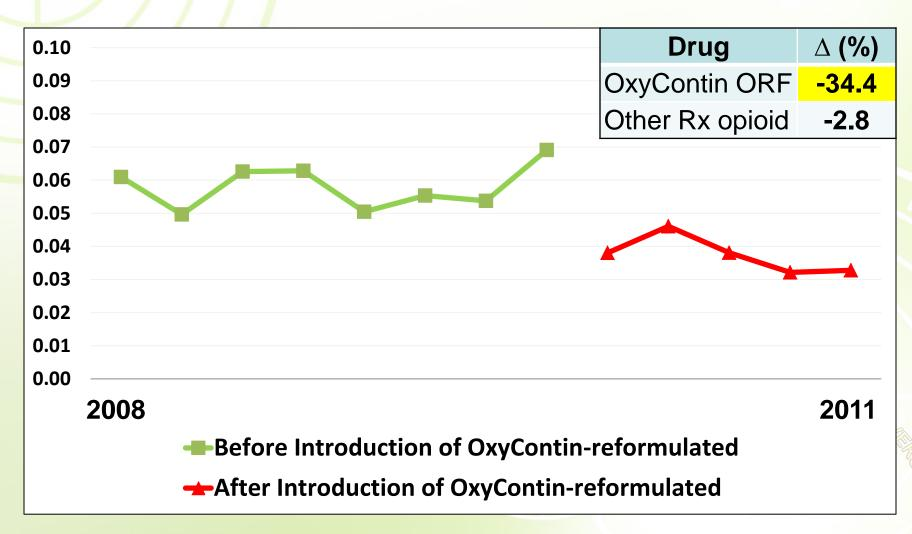


OxyContin OC

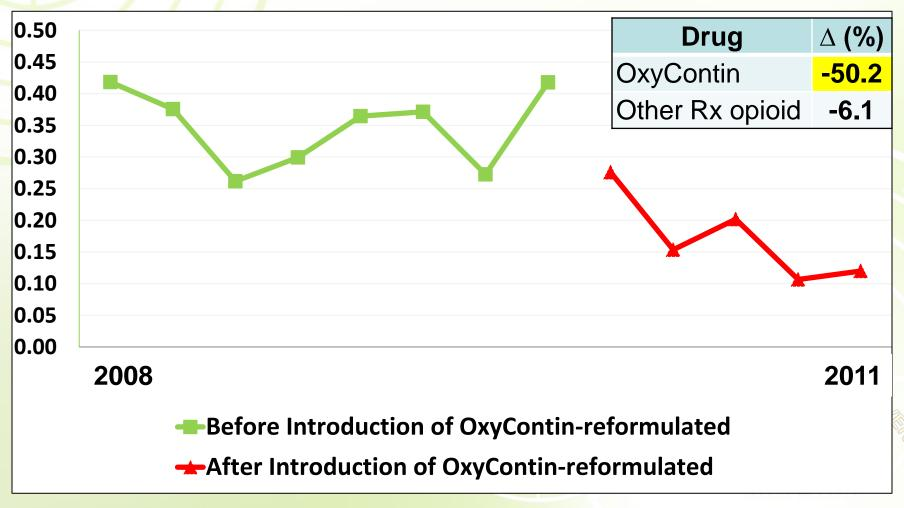


OxyContin
OP
RADARS

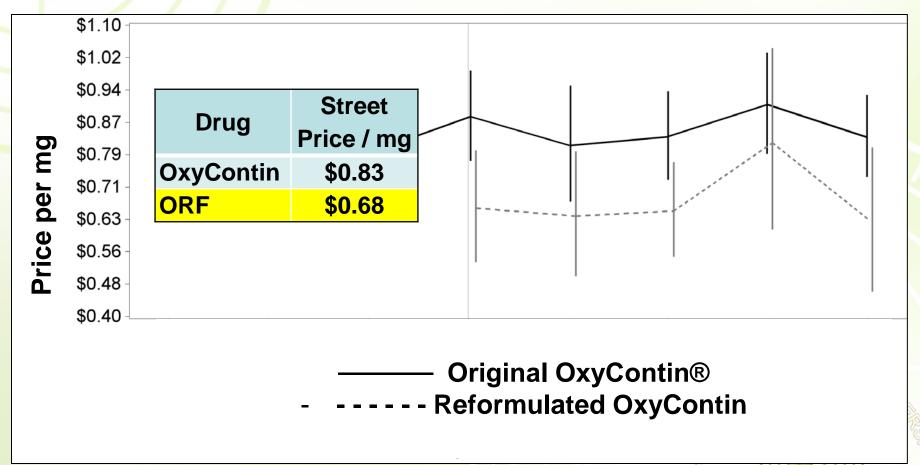
Poison Center Program - Intentional Abuse Population Rate for OxyContin 2008 Q4 - 2011 Q4




Drug Diversion Program Population Rate for OxyContin 2008 Q4 - 2011 Q4



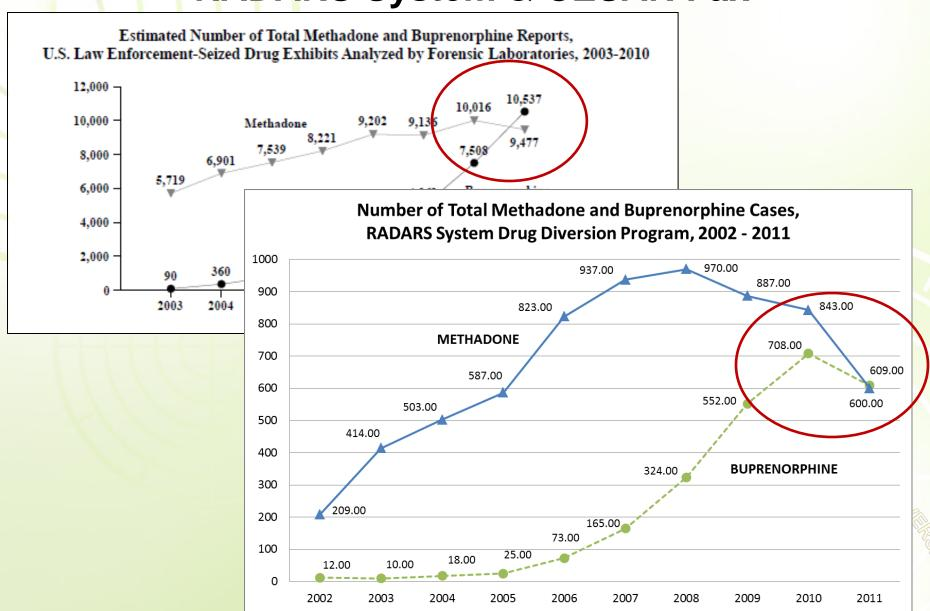
Drug Diversion Program OxyContin Street Price 2010 Q1 - 2011 Q4

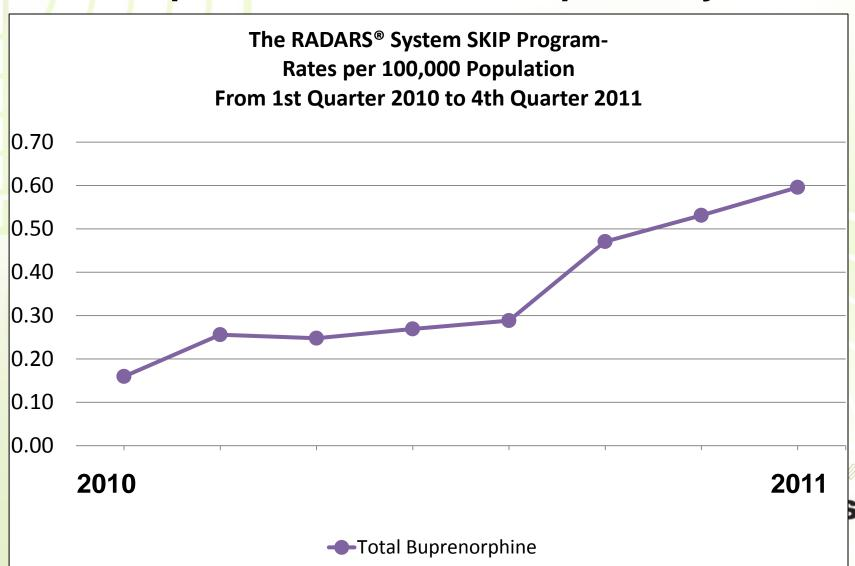


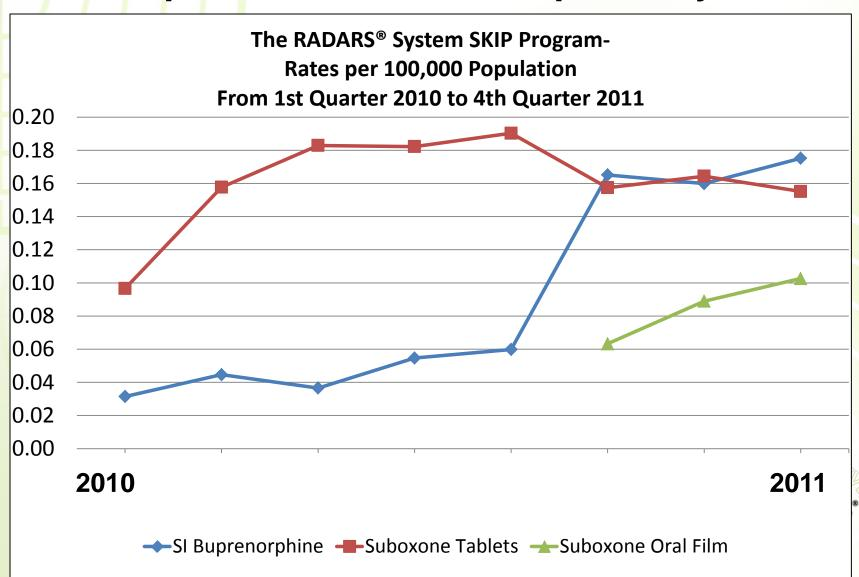
Single-Ingredient Buprenorphine and Buprenorphine + Naloxone

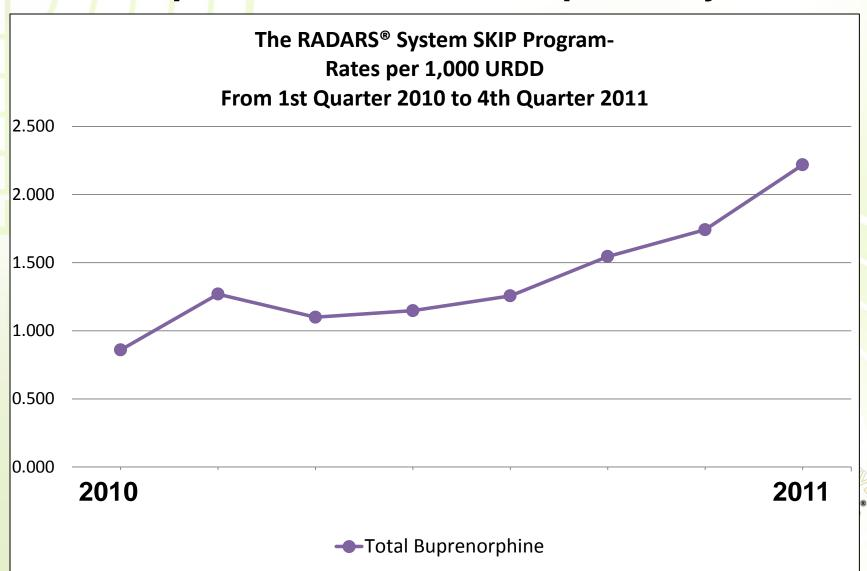


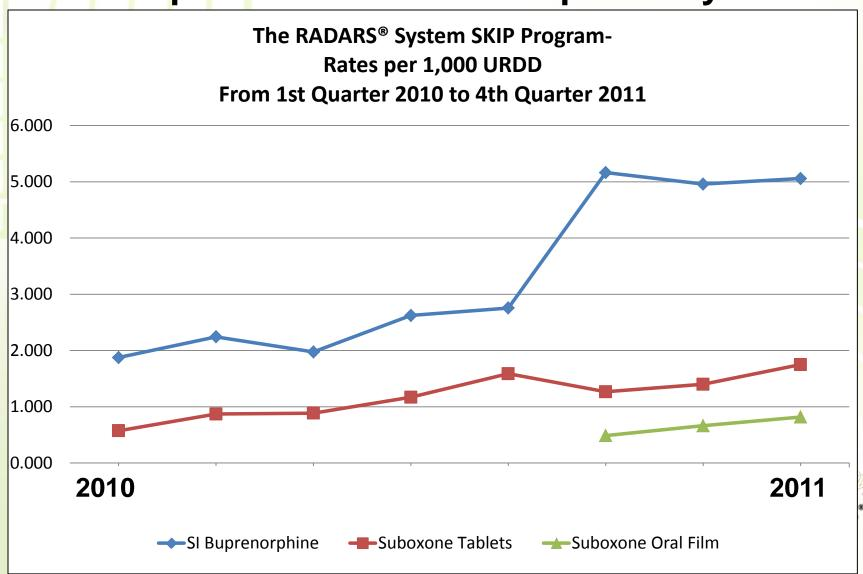
Buprenorphine Data Comparison RADARS System & CESAR Fax







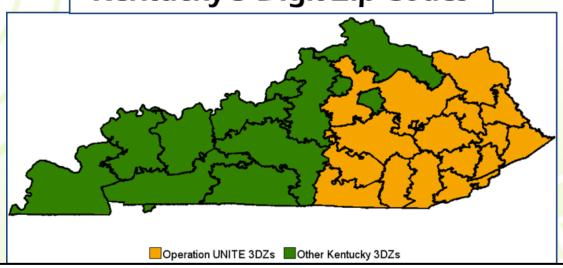




Intervention Analysis: OperationUNITE

OperationUNITE

Kentucky 3-Digit Zip Codes



- NarcoticsInvestigations
 - Arrested over 3700 individuals
 - Total value of seized substances = \$11.6Million

Treatment

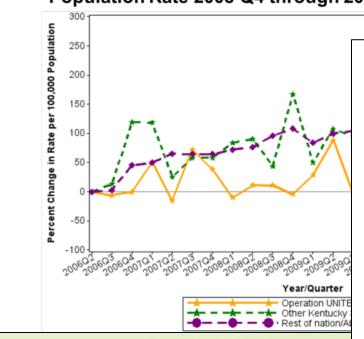
- Voucher program providing over \$7.3 million for residential treatment
- Drug Court created to support recovery and education rather than incarceration

Education

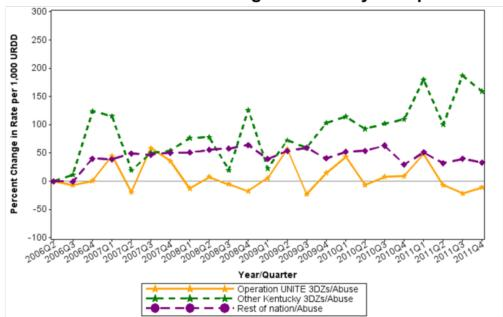
- 30 Community
 Coalitions
- Drug FreeWorkplace Trainings
- UNITE Service
 Corps volunteers to tutor, mentor, and educate

RADARS System Analysis of OperationUNITE

The RADARS® System Poison Center Program –
Intentional Abuse Prescription Opioid Mentions
Percent Change in Rates: Kentucky v. Rest of United States
Population Rate 2008 Q4 through 2011 Q3 by time period



The RADARS® System Poison Center Program –
Intentional Abuse Prescription Opioid Mentions
Percent Change in Rates: Kentucky v. Rest of United States
URDD Rate 2008 Q4 through 2011 Q3 by time period



RADARS® System Summary

- 10 years of data
- Capture data on multiple facets of drug abuse (mosaic approach)
- Product Specificity
 - Over 120 drugs of interest
 - Critical in understanding full scope of misuse and abuse issues
- Offer comparator data to other prescription opioids over the same period of time
- Provide data that are timely and comprehensive

